


Watch the following video to learn about telling the time. https://www.youtube.com/watch?v=3Posbu-VKxU

Play the following online games and revise your Year 1 learning about telling the time to the hour - o'clock and half past the hour.

https://mathsframe.co.uk/en/resources/resource/116/telling-the-time


★ ★



Want something more challenging? Have a go at these! Make and use a clock from paper to help you work them out.

Tell the Time: Half and Quarter Hour

Write the digital time that is **half an hour after** the time shown on each analogue clock.



Write the digital time that is **half an hour before** the time shown on each analogue clock.



★








Write the digital time that is **15 minutes after** the time shown on each analogue clock.



Write the digital time that is **15 minutes before** the time shown on each analogue clock.



English:

Text of the week: The Magic Paintbrush

LO: I can write a story with clear moods.

Watch the online lesson from the Oaks Academy.

https://classroom.thenational.academy/lessons/to-write-a-story-with-clear-moodspart-2-c8v62c?activity=video&step=1

In today's lesson you will take a look at a different part of the story of 'The Magic Paintbrush'. You will focus on the moods of fear, sadness and suspense to create a piece of writing.

Activity 1: Write your own sentences to create the feelings of fear, sadness and suspense in the story.

Remember to think your sentence, say it, write it and punctuate it.

Action Setting Feelings Appearance Thoughts

Other:

Focus: Music

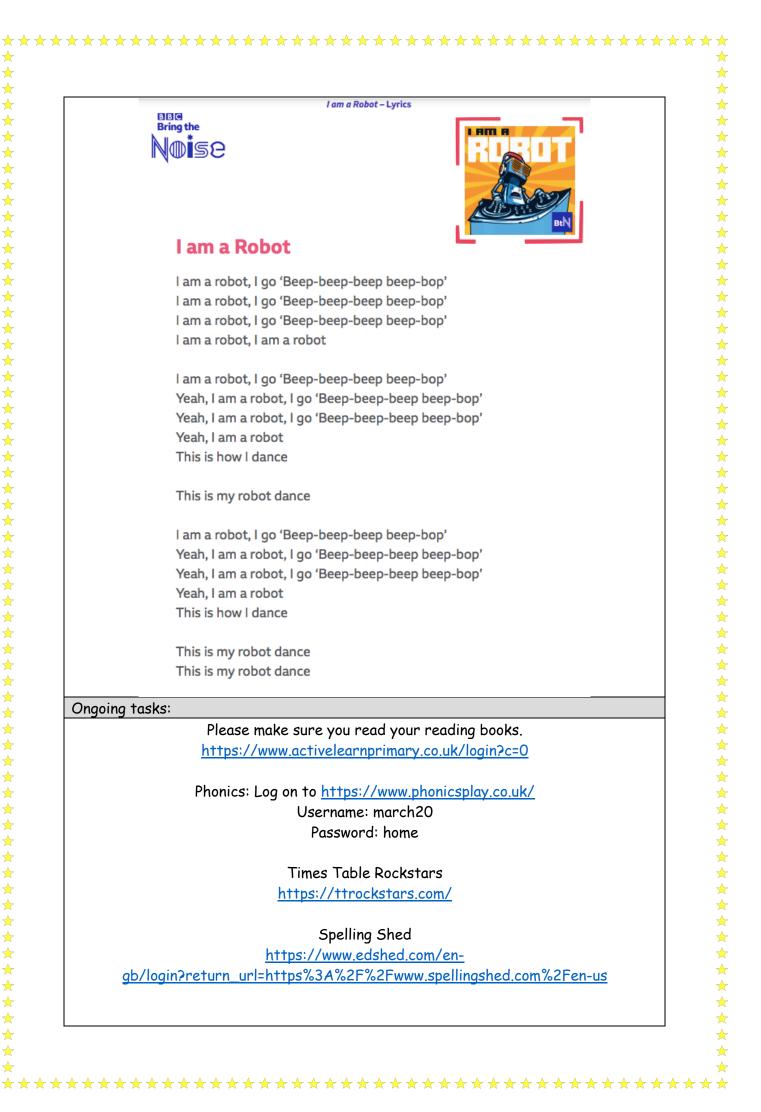
LO: I can find the beat to a piece of music.

Listen to and learn the 'I am a robot' song. https://www.bbc.co.uk/teach/bring-the-noise/i-am-a-robot-song/zkf9bdm

Explore the online musical games linked to this song.

https://www.bbc.co.uk/teach/bring-the-noise/eyfs-ks1-music-play-it-bring-thenoise/z4sq92p

Can you listen or sing along to the song and practise keeping the beat? The beat is a steady pattern like a heart beat. Try tapping it or clapping it out.



★ ★

Useful links:

9am Daily Joe Wicks exercise https://www.youtube.com/channel/UCA×W1XT0iEJo0TYlRfn6rYQ

Purple Mash -

https://www.beaumontprimaryschool.co.uk/pupil-learning-portal/